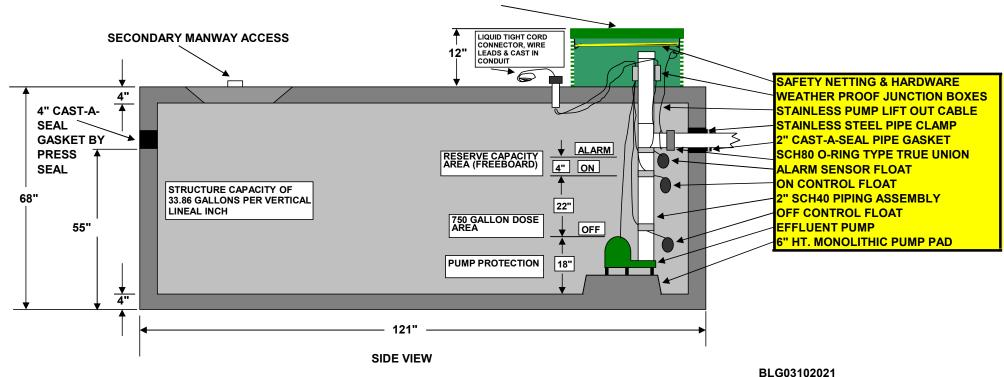


1500 GALLON DOSE TANK RESIDENTIAL NON TRAFFIC RATED, 2' EARTH COVER MAXIMUM PENETRON ADDED

12" HT X 24" DIAMETER POLY COMPOSITE RISER CAST IN, STAINLESS STEEL SCREWS, 5"HT. SAFETY PAN AND SAFETY NETTING 24" DIAMETER POLY COMPOSITE GASKETED LID



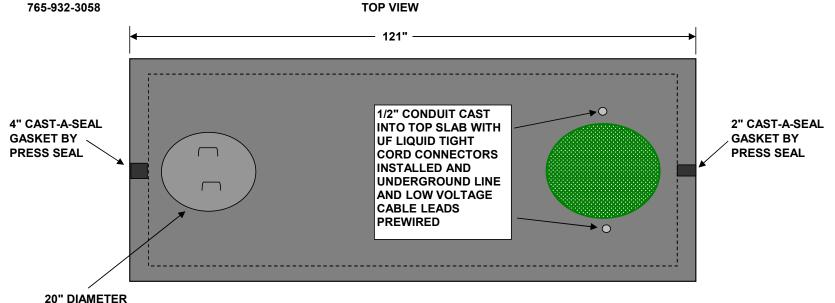


NOT TO SCALE STRUCTURE WEIGHT 11583 LBS.



1500 GALLON DOSE TANK RESIDENTIAL NON TRAFFIC RATED, 2' EARTH COVER MAXIMUM PENETRON ADDED

PENETRON



NOT TO SCALE

ACCESS

SECONDARY MANWAY

STRUCTURE WEIGHT 11583 LBS.

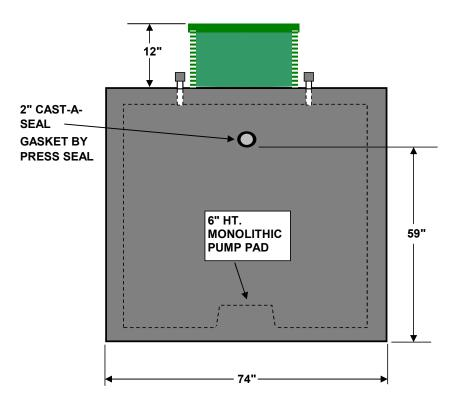
BLG03102021



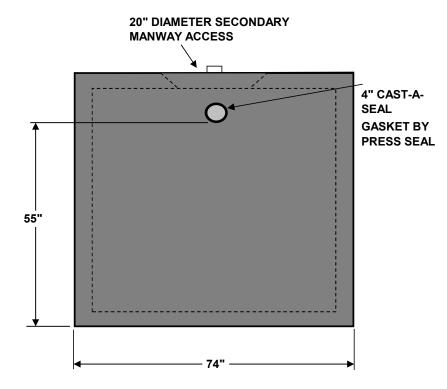
1500 GALLON DOSE TANK RESIDENTIAL NON TRAFFIC RATED, 2' EARTH COVER MAXIMUM PENETRON ADDED

PENETRON

OUTLET END



INLET END



NOT TO SCALE STRUCTURE WEIGHT 11583 LBS. BLG03102021